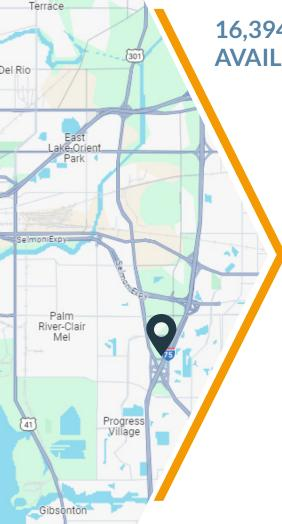
## **CRESCENT PARK**

## 3905-4035 Crescent Park Dr., Riverview, FL 33578






## 16,394 SF SPACE IN WAREHOUSE BUILDING -AVAILABLE SUMMER 2024

- » Warehouse space with offices
- » Tenants in next building include PCA Pharmacy, PainTEQ, Long Home Products, & more
- » Located immediately off of I-75, the first exit south of the Selmon Expressway in Riverview, FL
- » Minutes away from the Port of Tampa
- » Parking ratio: 3.64/1,000 SF (299 total)
- » 2022 US 301 Traffic Counts: 56,500 AADT

Demographics	1-mile	3-mile	5-mile
2023 Population	14,089	97,391	183,553
Daytime Employment	2,778	37,160	88,830
Average HH Income	\$64,258	\$70,885	\$77,270
Median Age	35.7	36.4	37.8

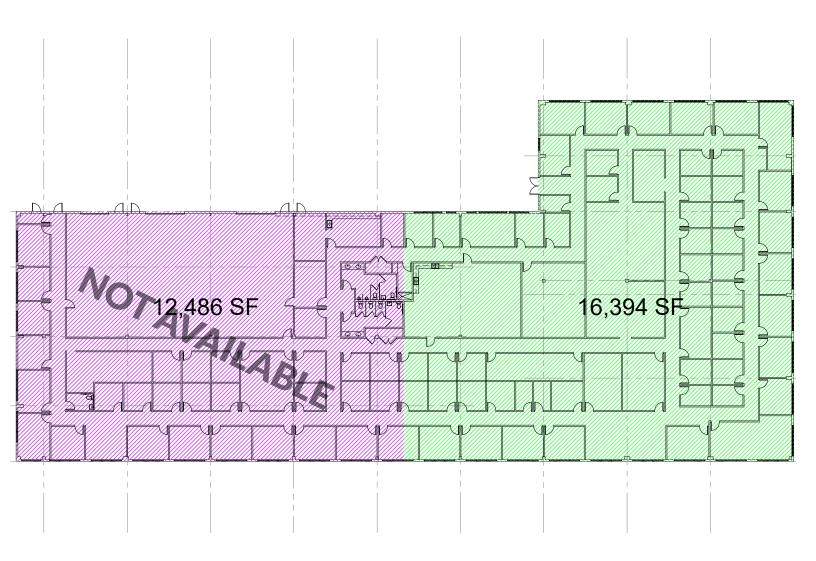
Leasing Contact: Wanda De Boer | Managing Director - Retail Services (Cell) 813-690-3020 | (Office) 813-269-0702 | wdeboer@rpm-realty.com





The information contained herein was obtained from sources believed reliable; however, RPM Realty Management, LLC makes no guarantees, warranties, or representations as to the completeness or accuracy thereof. The presentation of this property is submitted subject to errors, omissions, change of price or conditions prior to sale or lease, or withdrawal without notice.





The information contained herein was obtained from sources believed reliable; however, RPM Realty Management, LLC makes no guarantees, warranties, or representations as to the completeness or accuracy thereof. The presentation of this property is submitted subject to errors, omissions, change of price or conditions prior to sale or lease, or withdrawal without notice.

