

Left Side Elevation



Front Elevation



Right Side Elevation



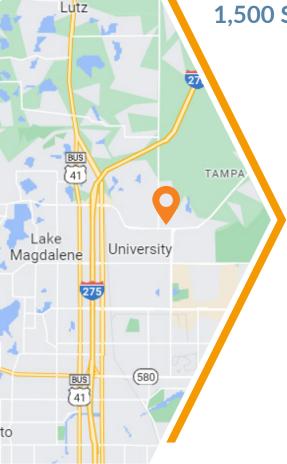
Rear Elevation





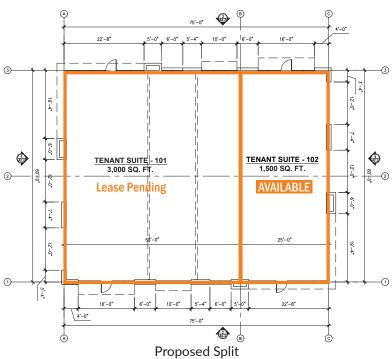
- » Within close proximity to USF with ~50,000 students
- » Located on Bearss Ave, just west of Bruce B. Downs Blvd
- » Minutes from multiple health facilities
- » Easy access to I-75 and I-275
- » 2022 Traffic Counts: 51,500 AADT E Bearss Ave & BBD

Demographics	1-mile	3-mile	5-mile
2023 Population	25,712	99,007	224,491
Daytime Employment	9,366	64,503	113,464
Average HH Income	\$47,080	\$55,721	\$69,653
Median Age	33.1	35.1	36.7



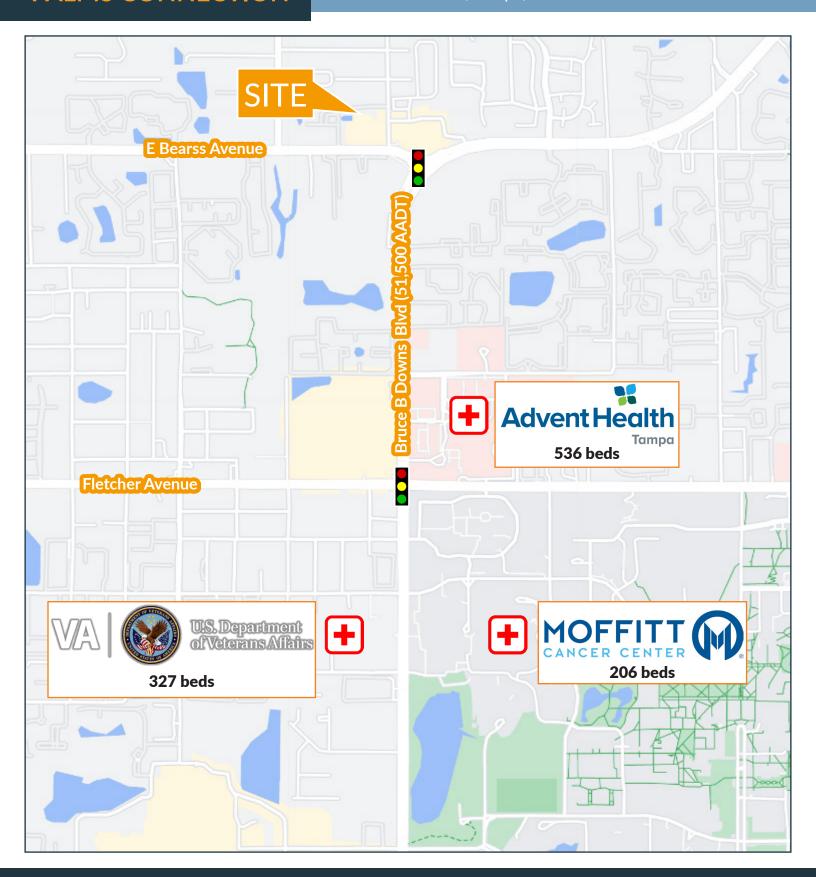


SUITE	TENANT	SF
2802	Lease Pending	2,452
2806	Jimmy Johns	1,198
2808	Don Julio's Mexican	1,198
2810	AVAILABLE	2,483
2812	Kabs Pharmacy	1,607
2814	Art of Smoke	1,468
2816	Provisions Coffee	1,015
2820	Amerinails	1,362
2822	AVAILABLE	2,016
2824	Truth Bar & Hookah	1,680
2826	Sushi Avenue	1,453
2828	University Boba House	2,260
2830	Gamers Excape	2,265
2832	Balance Salon Spa	1,499
2836	Wexford Irish Pub	8,191



The information contained herein was obtained from sources believed reliable; however, RPM Realty Management, LLC makes no guarantees, warranties, or representations as to the completeness or accuracy thereof. The presentation of this property is submitted subject to errors, omissions, change of price or conditions prior to sale or lease, or withdrawal without notice.





The information contained herein was obtained from sources believed reliable; however, RPM Realty Management, LLC makes no guarantees, warranties, or representations as to the completeness or accuracy thereof. The presentation of this property is submitted subject to errors, omissions, change of price or conditions prior to sale or lease, or withdrawal without notice.

