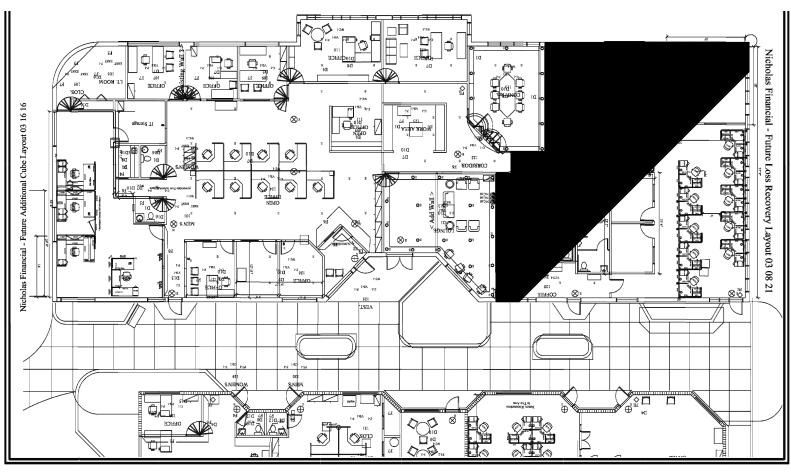




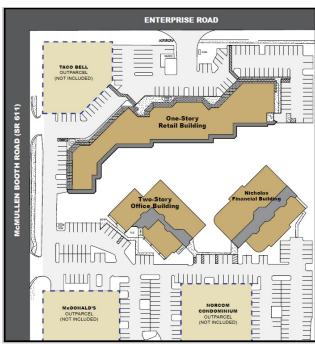
- » Ground floor suite with 24/7 access to electricity
- » Within close proximity to Mease Countryside Hospital
- » SEC McMullen Booth Road and Enterprise Road
- » Located between SR 60 and SR 580
- » Strategically located near Bay Area airports
- » Parking Ratio: 4.3/1,000 SF
- » Located in Countryside, near retail shops, restaurants, and services
- » Convenient lunch break and after hours accessibility
- » 24/7 building access





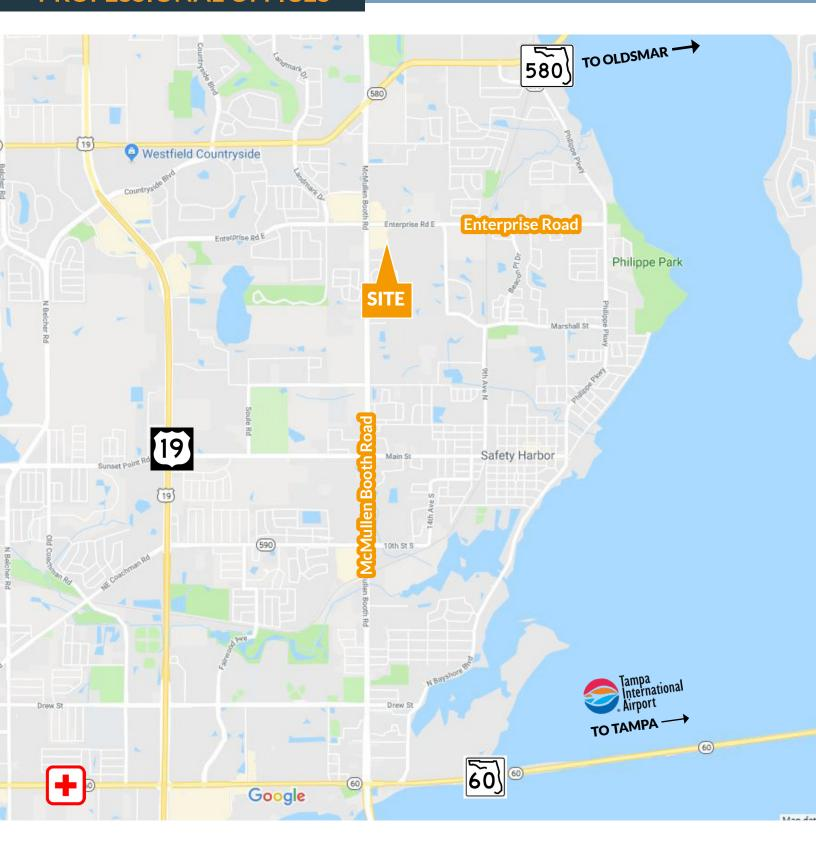






The information contained herein was obtained from sources believed reliable; however, RPM Realty Management, LLC makes no guarantees, warranties, or representations as to the completeness or accuracy thereof. The presentation of this property is submitted subject to errors, omissions, change of price or conditions prior to sale or lease, or withdrawal without notice.





The information contained herein was obtained from sources believed reliable; however, RPM Realty Management, LLC makes no guarantees, warranties, or representations as to the completeness or accuracy thereof. The presentation of this property is submitted subject to errors, omissions, change of price or conditions prior to sale or lease, or withdrawal without notice.

